



The Clyde Lightweight Low Clearance (LLC) machine: delivering new levels of adaptability in clamshell machining.

If accessibility and portability are the challenges in your pipeline maintenance activities, the Clyde LLC is the answer to them.

That's because it has been specifically designed and developed as a cost-effective solution for small-scale pipecutting and weld preparation work in the most awkward operational spots – not least on offshore installations.

Capable of cutting light steel pipes of between 2" and 18" diameter, the Clyde LLC is nimble and easy to operate – but retains the recognised Clyde range characteristics of strength, speed and accuracy.

Its +/- 0.05mm welding preparation performance meets the standards demanded in the automatic welding era – and eliminates the hidden costs of high weld failure rates.

The steel split-frame Clyde LLC serves as testimony to our commitment to research & development: an innovation that broadens even further the application of our engineering experience and technological expertise.





The agile pipecutting solution

Clyde-quality performance in small-scale operations

Delivers in the most inaccessible locations

Extends application of Clyde technology



Our LLC Clyde range

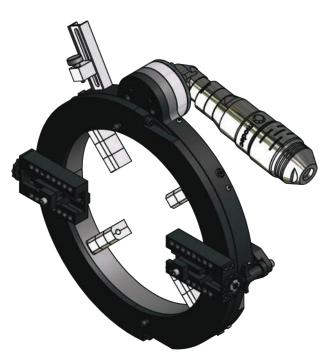
At Glacier Energy Services, we don't just believe in the traditional values of engineering. They're the cornerstones of our operations.

That's why our LLC Clyde range of products is defined by strength, trust and reliability.

We blend that philosophy with an innovative and adaptable approach to create solutions that reflect modern-day business imperatives. Solutions that are characterised by speed, accuracy and versatility.

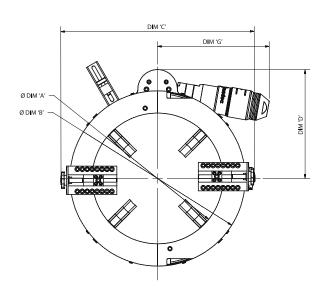
Our LLC Clyde products, based on hydrostatic bearing technology, are built and delivered to meet the toughest operational tests and the sternest logistical challenges anywhere in the world.

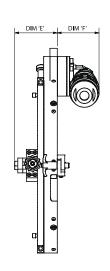
And because they're cold-cutting machines, they're helping our customers achieve the best possible health & safety standards.



LLC Clyde Dimension Table

| | | | | | | | | 1 | 1 | | | ASSEMBLY WEIGHT INCLUDING: | | | SHIPPING | SHIPPING |
|-------------|----------|---------------|--------|--------|--------|--------|--------|--------|--------|--------|------|----------------------------|-----------|-----------|-------------|----------|
| MODEL No. | UNIT | PIPE RANGE | DIM A | DIM B | DIM C | DIM D | DIM E | DIM F | DIM G | DIM H | UNIT | AIR DRIVE | AIR DRIVE | HYD DRIVE | DIMENSIONS | WEIGHT |
| | | | | | | | | | | | | (S.T.R.) | (R.A.) | | | |
| LLC 1"-6" | IMPERIAL | 1"-6.625" | 7.125 | 9.375 | 15.501 | 7.968 | 4.312 | 4.218 | 11.303 | 10.666 | Lbs. | 60.50 | 62.70 | 62.70 | 35"x22"x10" | 84.70 |
| | METRIC | 25-168mm | 180.98 | 238.13 | 393.73 | 202.39 | 109.52 | 107.14 | 287.10 | 270.92 | Kg. | 27.50 | 28.50 | 28.50 | 89x56x26cm | 38.50 |
| LLC 2"-8" | IMPERIAL | 2.375"-8.625" | 9.125 | 11.375 | 17.501 | 8.968 | 4.312 | 4.218 | 11.303 | 10.666 | Lbs. | 67.10 | 69.30 | 69.30 | 35"x22"x10" | 91.30 |
| | METRIC | 60.3-219mm | 231.78 | 288.93 | 444.53 | 227.79 | 109.52 | 107.14 | 287.10 | 270.92 | Kg. | 30.50 | 31.50 | 31.50 | 89x56x26cm | 41.50 |
| LLC 4"-10" | IMPERIAL | 4.5"-10.75" | 11.250 | 13.500 | 19.626 | 10.031 | 4.312 | 4.218 | 11.303 | 10.666 | Lbs. | 73.70 | 75.90 | 75.90 | 35"x22"x10" | 97.90 |
| | METRIC | 114-273mm | 285.75 | 342.90 | 498.50 | 254.79 | 109.52 | 107.14 | 287.10 | 270.92 | Kg. | 33.50 | 34.50 | 34.50 | 89x56x26cm | 44.50 |
| LLC 6"-12" | IMPERIAL | 6.625"-12.75" | 13.250 | 15.500 | 21.626 | 11.031 | 4.312 | 4.218 | 11.303 | 10.666 | Lbs. | 80.30 | 82.50 | 82.50 | 37"x25"x10" | 104.50 |
| | METRIC | 168-324mm | 336.55 | 393.70 | 549.30 | 280.19 | 109.52 | 107.14 | 287.10 | 270.92 | Kg. | 36.50 | 37.50 | 37.50 | 94x64x26cm | 47.50 |
| LLC 8"-14" | IMPERIAL | 8.625"-14" | 14.500 | 16.750 | 22.876 | 11.656 | 4.312 | 4.218 | 11.303 | 10.666 | Lbs. | 86.90 | 82.50 | 89.10 | 39"x27"x10" | 111.10 |
| | METRIC | 219-355mm | 368.30 | 425.45 | 581.05 | 296.06 | 109.52 | 107.14 | 287.10 | 270.92 | Kg. | 39.50 | 37.50 | 40.50 | 99x69x26cm | 50.50 |
| LLC 10"-16" | IMPERIAL | 10.75"-16" | 16.500 | 18.750 | 24.876 | 12.656 | 4.312 | 4.218 | 11.303 | 10.666 | Lbs. | 93.50 | 95.70 | 95.70 | 41"x29"x10" | 117.70 |
| | METRIC | 273-406mm | 419.10 | 476.25 | 631.85 | 321.46 | 109.52 | 107.14 | 287.10 | 270.92 | Kg. | 42.50 | 43.50 | 43.50 | 105x74x26cm | 53.50 |
| LLC 12"-18" | IMPERIAL | 12.75"-18" | 18.500 | 20.750 | 26.876 | 13.656 | 4.312 | 4.218 | 11.303 | 10.666 | Lbs. | 97.90 | 95.70 | 95.70 | 43"x31"x10" | 117.70 |
| | METRIC | 323-457mm | 469.90 | 527.05 | 682.65 | 346.86 | 109.52 | 107.14 | 287.10 | 270.92 | Kg. | 44.50 | 43.50 | 43.50 | 110x79x26cm | 53.50 |





Glacier Energy

T: +44 (0)141 763 1516 E: gms@glacierenergy.com F: +44 (0)141 778 4872

Contact your local Glacier Energy office or find one of our international partners:

www.glacierenergy.com